

COLOUR PALETTE

INTERIOR (Combination of Colours)





ESMERALDA EVENING



KNIGHT'S NIGHT 141-1 | Pastel Base

- Exterior Wall Colour
- Roof Colour
- Internal Wall Colour
- Garage Door & Trim





EXTERIOR (One Colour)



CARBON COAL 139-1 | Pastel Base



ARLONS LINEN 162-3 | Pastel Base Garage Door & Trim

SILVER WOOD 139-4 | Pastel Base



GENERAL

• Engineered wooden flooring

(as per showroom examples)


• External Lighting


(as per showroom examples)

- Ironmongery
- Light Fittings Internal
- Light Fittings External









All cupboards as per floor plan






BATHROOMS

Sanitary Ware

(as per showroom example)

- Wall Tiles
- Shower Floor Tile









KITCHEN / SCULLERY

- Cabinet Style Options
- Soft Close Hinges
- Duco or Handprint Finish •
- Four Countertop Options
- Appliances
- Sink and taps


(as per showroom example)











BEDROOMS

- Cupboards
- Carpets







301L Bottom Freezer with Water Dispense and Cool Pack



501L Side-By-Side with Auto Water and Ice Dispenser



647L, Side-by-Side With Space Max Technology

Smeg 70L Built-In **Electric Over (60cm)**



Smeg 60cm Stainless **Steel Gas Hob**



Smeg 60cm Black Gas/Electric Freestanding Stove/Oven






Smeg 90cm Stainless Steel Chimney Extractor Hood



Smeg 90cm T-Shape **Chimney Extractor Hood**





Smeg 90cm 5 Burner Black **Gas/Electric Freestanding** Stove/Oven



Smeg 90cm 5 Burner Stainless **Steel Gas/Electric** Freestanding Stove/Oven



Kitchen / Living Area

Wall Lights



















Bathroom Wall Light

Outdoor Tread Lights







Quartz Counter Tops

KBAC Westminster Carpet







KBAC Engineered Wood Flooring












Kitchen Splashback and Shower Floor Quartz Carpet for Shower Floor

Outdoor Tile, non-slop internal version available





Shower Walls



GENERAL

- Data, intercom, light & plug points to be confirmed
- Security: Gatehouse with access control, electric fence, CCTV cameras with offsite monitoring,

intercom systems to residential homes.

- Load shedding: Basic load shedding three hour kit include at R48,000.00, optional extra upgrades. •
- In the event of any of the items no longer being available or being in short supply, the Developer will •

substitute with items of similar quality.

Settlement cracks are regarded as a maintenance item and not covered under contract guarantee. •

